


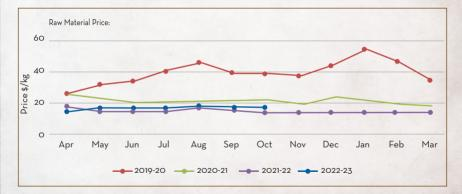
## NUTMEG OIL

| JAN        | FEB           | MAR                      | APR          | MAY       | JUN         | JUL      | AUG                    | SEP        | OCT | NOV     | DEC      |
|------------|---------------|--------------------------|--------------|-----------|-------------|----------|------------------------|------------|-----|---------|----------|
| ne peak se | ason of harve | est is from Ju           | ne to August |           |             |          |                        |            |     |         |          |
| Price 1    | rend          |                          |              |           |             |          |                        |            |     | Price ( | Dutlool  |
|            | -             | M prices s<br>to firm pr |              |           |             |          | he period              |            |     | 2       | ~7       |
| Marke      | t/Supply      | y Dynam                  | ics          |           |             |          |                        |            |     | Crop 4  | Arrivals |
| The s      | nortage c     | of better q              | uality rav   | v materia | ls prevails | in the m | arket                  |            |     |         |          |
|            |               | ertainty c<br>n the mark |              |           |             |          | shness in <sub>l</sub> | price trer | nds | 1       |          |



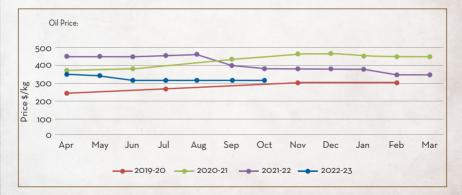
## CARDAMOM OIL





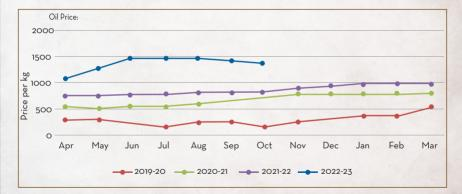
# CYPRIOL OIL

| JAN<br>he peak se | FEB<br>ason of harve | MAR<br>est is from Jar | APR<br>nuary to June | MAY        | JUN       | JUL       | AUG         | SEP      | OCT    | NOV     | DEC      |
|-------------------|----------------------|------------------------|----------------------|------------|-----------|-----------|-------------|----------|--------|---------|----------|
| Price 1           | Trend                |                        |                      |            |           |           |             |          |        | Price ( | Dutlook  |
|                   |                      | seems to<br>es can be  |                      |            | • •       |           | easonality  | factor   |        |         |          |
| Marke             | t/Supply             | / Dynami               | ics                  |            |           |           |             |          |        | Crop 4  | Arrivals |
|                   |                      | n is expected at       |                      |            |           | 3, expect | ted to be i | impacted |        |         |          |
| • Stable          | e market e           | expectatio             | ons for th           | e short te | erm given | the stab  | le global d | lemand o | utlook | -       |          |
|                   |                      |                        |                      |            |           |           |             |          |        |         |          |
|                   |                      |                        |                      |            |           |           |             |          |        |         |          |



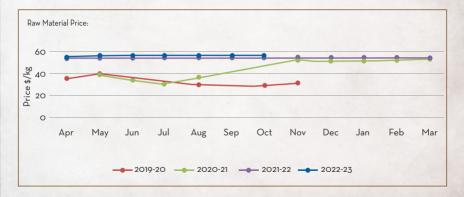
## DAVANA OIL

| JAN        | FEB           | MAR                        | APR          | MAY         | JUN         | JUL        | AUG                | SEP        | OCT | NOV     | DEC      |
|------------|---------------|----------------------------|--------------|-------------|-------------|------------|--------------------|------------|-----|---------|----------|
| ie peak se | ason of harve | est is from Feb            | oruary to Ma | rch         |             |            |                    |            |     |         |          |
| Price 1    | Frend         |                            |              |             |             |            |                    |            |     | Price C | Dutlook  |
| Prices     | showed s      | light beari                | ishness fr   | om past h   | ighs        |            |                    |            |     | 1-      |          |
|            |               | to continu<br>ndition of F |              | to slightly | bullish un  | til market | opening c          | lue to the |     | Ľ       | 2        |
| Marke      | t/Supply      | / Dynami                   | cs           |             |             |            |                    |            |     | Crop 4  | Arrivals |
| Nurse      | ery stages    | and sowi                   | ng of the    | new crop    | o initaiate | d as expe  | ected              |            |     |         |          |
|            |               | e of mater<br>demand f     |              |             |             |            | e in the ma<br>ble | arket and  |     |         |          |
|            |               |                            |              |             |             |            |                    |            |     |         |          |
|            |               |                            |              |             |             |            |                    |            |     |         |          |
|            |               |                            |              |             |             |            |                    |            |     | 1.1.1   |          |

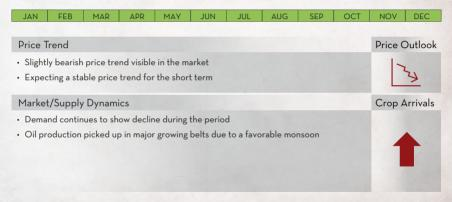


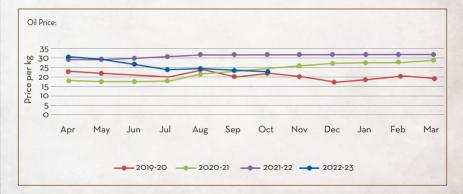
## TURMERIC OIL

| JAN        | FEB           | MAR                     | APR         | MAY         | JUN         | JUL       | AUG        | SEP       | ОСТ | NOV     | DEC           |
|------------|---------------|-------------------------|-------------|-------------|-------------|-----------|------------|-----------|-----|---------|---------------|
| e peak sea | ason of harve | est is from Jar         | uary to May |             |             |           |            |           |     |         |               |
| Price T    | rend          |                         |             |             |             |           |            |           |     | Price ( | Dutlool       |
|            |               | sustained<br>expected t |             |             |             |           | ecasted by | y experts |     |         | <u>)</u> ]]], |
| 1arke      | t/Supply      | / Dynami                | cs          |             |             |           |            |           |     | Crop A  | Arrivals      |
| Stable     | e demand      | l is visible            | in the ma   | arket givir | ng a stable | e outlook | for the sh | ort term  |     |         |               |
|            |               |                         |             |             |             |           |            |           |     | -       |               |
|            |               |                         |             |             |             |           |            |           |     |         |               |
|            |               |                         |             |             |             |           |            |           |     |         |               |



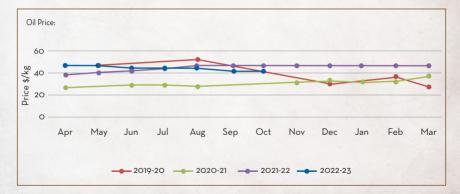
## LEMON GRASS OIL





## PALMROSA OIL

| JAN     | FEB      | MAR                     | APR       | MAY          | JUN        | JUL       | AUG        | SEP     | ОСТ | NOV     | DEC           |
|---------|----------|-------------------------|-----------|--------------|------------|-----------|------------|---------|-----|---------|---------------|
|         |          |                         |           |              |            |           |            |         |     |         |               |
| Price 7 | rend     |                         |           |              |            |           |            |         |     | Price ( | Dutlook       |
|         |          | owed stab<br>Iy bearish |           |              |            | to the su | ipply cond | litions |     |         | <u>)</u> ]]], |
| Marke   | t/Supply | / Dynam                 | ics       |              |            |           |            |         |     | Crop A  | Arrivals      |
|         |          | has begu<br>ning mon    |           | ected duri   | ng this pe | eriod and | expected   | to      |     |         |               |
| Prices  | are expe | ected to c              | onsolidat | te until a s | spike in d | emand is  | seen       |         |     |         |               |
|         |          |                         |           |              |            |           |            |         |     |         |               |
|         |          |                         |           |              |            |           |            |         |     |         |               |
|         |          |                         |           |              |            |           |            |         |     | 11      |               |

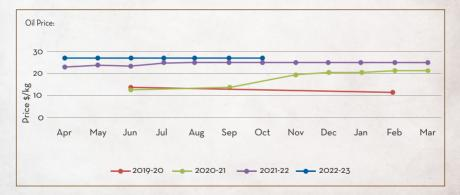


## **CITRONELLA OIL**

Main Sourcing country: India

Crop Season in Main Sourcing Country: Perennial crop

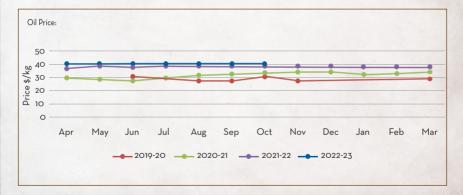
| JAN      | FEB      | MAR                      | APR       | MAY         | JUN         | JUL       | AUG        | SEP      | OCT | NOV     | DEC      |
|----------|----------|--------------------------|-----------|-------------|-------------|-----------|------------|----------|-----|---------|----------|
|          |          |                          |           |             |             |           |            |          |     |         |          |
| Price T  | rend     |                          |           |             |             |           |            |          |     | Price ( | Dutlook  |
|          |          | owed stab<br>htly bullis |           |             |             | the shor  | t term     |          |     |         |          |
| Marke    | t/Supply | / Dynam                  | ics       |             |             |           |            |          |     | Crop    | Arrivals |
| • Stable | e demand | l is visible             | in the ma | arket givir | ng a stable | e outlook | for the sh | ort term |     |         | -        |
|          |          |                          |           |             |             |           |            |          |     |         |          |



## **GINGER GRASS OIL**

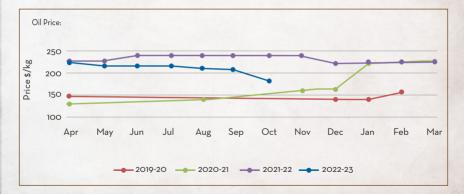
Main Sourcing country: India Crop Season in Main Sourcing Country: Perennial crop

| JAN      | FEB     | MAR                    | APR | MAY | JUN | JUL       | AUG       | SEP  | OCT | NOV     | DEC            |
|----------|---------|------------------------|-----|-----|-----|-----------|-----------|------|-----|---------|----------------|
|          |         |                        |     |     |     |           |           |      |     | -       |                |
| Price T  | rend    |                        |     |     |     |           |           |      |     | Price ( | Dutlook        |
|          |         | owed stab<br>n be expe | '   |     |     | stable in | the short | term |     |         | <u>)</u> ]]]), |
| Market   | /Supply | , Dynam                | ics |     |     |           |           |      |     | Crop 4  | Arrivals       |
| • Oil Ma |         |                        |     |     |     |           |           |      |     |         |                |
|          |         |                        |     |     |     |           |           |      |     | -       | 1              |
|          |         |                        |     |     |     |           |           |      |     |         |                |



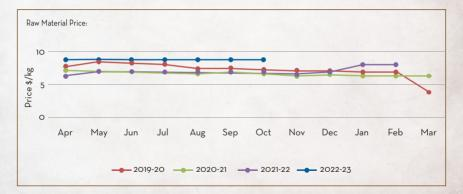
## HOLY BASIL OIL

|          |                         | MAR<br>est is from No | APR<br>vember to Ja | MAY       | JUN         | JUL      | AUG        | SEP      | OCT | NOV     | DEC      |
|----------|-------------------------|-----------------------|---------------------|-----------|-------------|----------|------------|----------|-----|---------|----------|
| Price Tr | rend                    |                       |                     |           |             |          |            |          |     | Price C | Jutlook  |
| Price s  | howed s                 | trong bea             | rishness            | during th | e period    |          |            |          |     | 1       |          |
|          | consolida<br>s in the r |                       | be expect           | ted to co | ntinue in t | he comir | ng months  | with mor | е   | Ľ       | Z        |
| Market   | /Supply                 | / Dynami              | cs                  |           |             |          |            |          |     | Crop A  | Arrivals |
| The cr   | op seasc                | on expecte            | ed to beg           | in by mid | Novemb      | er       |            |          |     |         |          |
|          | sed proc<br>market      | luction ex            | pectatior           | n and dec | reased de   | emand cr | eates a we | eakness  |     | -       |          |
|          |                         |                       |                     |           |             |          |            |          |     |         |          |
|          |                         |                       |                     |           |             |          |            |          |     |         |          |
|          |                         |                       |                     |           |             |          |            |          |     |         |          |



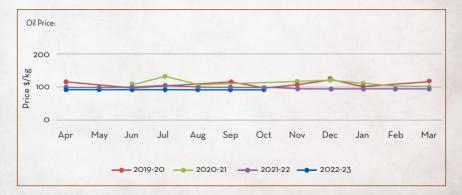
## **CLOVE BUD OIL**

| JAN          | FEB                       | MAR       | APR          | MAY          | JUN                     | JUL           | AUG           | SEP | ОСТ | NOV     | DEC      |
|--------------|---------------------------|-----------|--------------|--------------|-------------------------|---------------|---------------|-----|-----|---------|----------|
| *Flowering s | eason is from             | September | o October in | plains and D | ecember to .            | January in Hi | gh Altitudes. |     |     |         |          |
| Price 7      | Trend                     |           |              |              |                         |               |               |     |     | Price ( | Dutlook  |
|              | s were slig<br>expect str |           |              | -            |                         | e to short    | age of RM     |     |     | 2       | ~7       |
| Marke        | t/Supply                  | / Dynam   | ics          |              |                         |               |               |     |     | Crop A  | Arrivals |
|              |                           |           |              |              | e market<br>cross all o |               | ecember       |     |     |         |          |
|              |                           |           |              |              |                         |               |               |     |     |         |          |

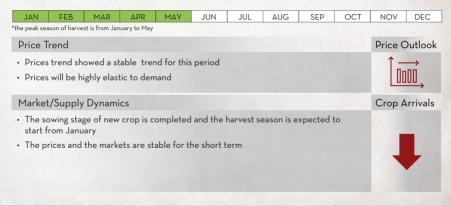


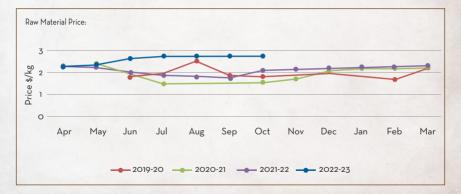
# **GINGER OIL**

| JAN          | FEB                     | MAR           | APR          | MAY         | JUN        | JUL        | AUG        | SEP       | OCT | NOV     | DEC           |
|--------------|-------------------------|---------------|--------------|-------------|------------|------------|------------|-----------|-----|---------|---------------|
| *the peak se | ason of harve           | st is from De | cember to Fe | ebruary     |            |            |            |           |     |         |               |
| Price -      | Trend                   |               |              |             |            |            |            |           |     | Price ( | Dutlook       |
|              | level shov<br>e outlook | 0             |              |             | nent durii | ng the pe  | riod       |           |     |         | <u>)</u> ]]]) |
| Marke        | t/Supply                | Dynami        | ics          |             |            |            |            |           |     | Crop A  | Arrivals      |
| • Mark       | et is show              | ing firmne    | ess which    | is expect   | ted to cor | ntinue for | short ter  | m         |     |         |               |
| • Dema       | and is exp              | ected to I    | oe slightly  | / bullish t | o stable f | or the she | ort and me | edium ter | rm  | 1       |               |



## VETIVER OIL





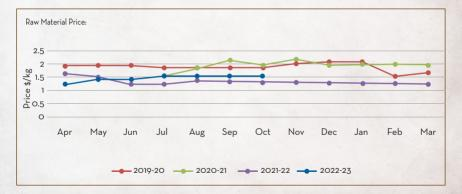
## CUMIN SEED OIL

| JAN       FEB       MAR       APR       MAY       JUN       JUL       AUG       SEP       OCT       NOV       DEC         e peak season of harvest is from April to June       Price Trend       Price Outloor       Price Outloor       Image: Season of harvest is from April to June       Price Outloor       Image: Season of harvest is from April to June       Image: Season of harvest is from Aprito Ju |            |               |               |             |           |            |           |             |           |      |         |          |
|--|------------|---------------|---------------|-------------|-----------|------------|-----------|-------------|-----------|------|---------|----------|
| Price Trend Price Outloo<br>The price trend indicates a slight bullishness trend for short term<br>Decreased crop size and climate issues may impact prices in the long term<br>Market/Supply Dynamics Crop Arrival<br>A significant drop in crop size reported due to decreased crop area and unfavorable<br>weather conditions   | JAN        | FEB           | MAR           | APR         | MAY       | JUN        | JUL       | AUG         | SEP       | OCT  | NOV     | DEC      |
| The price trend indicates a slight bullishness trend for short term       Image: Comparison of the long term         Decreased crop size and climate issues may impact prices in the long term       Crop Arrival         Market/Supply Dynamics       Crop Arrival         A significant drop in crop size reported due to decreased crop area and unfavorable weather conditions       Crop Arrival  | he peak se | ason of harve | st is from Ap | ril to June |           |            |           |             |           |      |         |          |
| Decreased crop size and climate issues may impact prices in the long term Market/Supply Dynamics A significant drop in crop size reported due to decreased crop area and unfavorable weather conditions Crop Arrival   | Price -    | Trend         |               |             |           |            |           |             |           |      | Price ( | Dutlook  |
| A significant drop in crop size reported due to decreased crop area and unfavorable weather conditions   |            |               |               | 0           |           |            |           |             | erm       |      | -       | ~~       |
| weather conditions   | Marke      | t/Supply      | Dynami        | ics         |           |            |           |             |           |      | Crop A  | Arrivals |
| Prices expect to continue slight bullishness depending on the export demand  |            |               |               | o size rep  | orted du  | e to decre | eased cro | op area and | d unfavor | able |         |          |
|  | • Price    | s expect t    | o continu     | e slight b  | ullishnes | s dependi  | ng on the | e export d  | emand     |      |         |          |
|  |            |               |               |             |           |            |           |             |           |      |         |          |
|  |            |               |               |             |           |            |           |             |           |      |         |          |
|  |            |               |               |             |           |            |           |             |           |      | 1       |          |



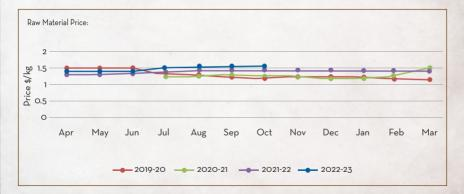
## AJOWAN OIL

| JAN         | FEB  | MAR           | APR         | MAY        | JUN      | JUL       | AUG  | SEP | OCT | NOV     | DEC     |  |  |
|-------------|--|---------------|-------------|------------|----------|-----------|------|-----|-----|---------|---------|--|--|
| he peak sea | ason of harve  | st is from De | cember to M | arch       |          |           |      |     |     |         |         |  |  |
| Price T     | rend   |               |             |            |          |           |      |     |     | Price ( | Dutlook |  |  |
|             | rice trenc<br>e to slightl   |               |             |            |          | level     |      |     |     |         |         |  |  |
| Market      | 1arket/Supply Dynamics<br>Stable arrivals and stable prices are seen in the market |               |             |            |          |           |      |     |     |         |         |  |  |
| Stable      | e arrivals a   | and stable    | e prices a  | re seen ir | the mark | ket       |      |     |     |         |         |  |  |
| Lowle       | evel of vo   | latility in i | market le   | vels giver | the curr | ent scena | ario |     |     |         |         |  |  |
|             |  |               |             |            |          |           |      |     |     | -       |         |  |  |
|             |  |               |             |            |          |           |      |     |     |         |         |  |  |
|             |  |               |             |            |          |           |      |     |     |         |         |  |  |



## FENNEL SEED OIL

| JAN                    | FEB           | MAR           | APR         | MAY        | JUN                        | JUL       | AUG        | SEP    | OCT           | NOV | DEC |
|------------------------|---------------|---------------|-------------|------------|----------------------------|-----------|------------|--------|---------------|-----|-----|
| he peak sea            | ason of harve | st is from Ap | ril to June |            |                            |           |            |        | 2 1 1 1 1     |     |     |
| Price Trend            |               |               |             |            |                            |           |            |        | Price Outlook |     |     |
|                        |               |               | 0           |            | ring the p<br>ullish for t |           | term       |        |               | -   | ~7  |
| Market/Supply Dynamics |               |               |             |            |                            |           |            |        | Crop Arrivals |     |     |
| Harve                  | st has be     | en comple     | eted and    | the crop   | size is rep                | ported go | bod        |        |               |     |     |
| . Stabil               | ity and fir   | mness in      | the mark    | et are sai | d to conti                 | nue until | a spike in | demand | is seen       |     |     |
|                        |               |               |             |            |                            |           |            |        |               | -   |     |
|                        |               |               |             |            |                            |           |            |        |               |     |     |
|                        |               |               |             |            |                            |           |            |        |               |     |     |
|                        |               |               |             |            |                            |           |            |        |               |     |     |



## DILL SEED OIL

Main Sourcing country: India Crop Season in Main Sourcing Country\*:

| JAN  | FEB           | MAR            | APR         | MAY       | JUN         | JUL        | AUG        | SEP      | OCT | NOV           | DEC |
|--|---------------|----------------|-------------|-----------|-------------|------------|------------|----------|-----|---------------|-----|
| e peak sea   | ison of harve | est is from Ap | ril to June |           |             |            |            |          |     |               |     |
| Market/Supply Dynamics                                     |               |                |             |           |             |            |            |          |     | Crop Arrivals |     |
| Harve  | st Seasor     | n declared     | d comple    | te end an | d significa | nt arrival | visible in | the mark | et  |               |     |
| • Stable market expectations as a result of limited demand |               |                |             |           |             |            |            |          |     |               |     |
|  |               |                |             |           |             |            |            |          |     | -             |     |
|  |               |                |             |           |             |            |            |          |     |               |     |
|  |               |                |             |           |             |            |            |          |     |               |     |
|  |               |                |             |           |             |            |            |          |     |               |     |

Disclaimer : Please note some of the information and images used have been taken from other sources. The crop market overview is according to the best of our knowledge. Please note that there can be deviations in the forecast from the actual market conditions. Mane Kancor Ingredients Private Limited is a pioneer in the field of Global Spice Extraction, whose roots in the spice trade can be traced back to 1857, at the spice capital of the world; Cochin. Mane Kancor specialises in complete natural food ingredient solutions right from sustainable sourcing of raw materials, clean extracts, advanced research and formulation. Mane Kancor has its presence in over 75 countries and has regional distribution centers across the world and multi-locational factories in India.

FSSC 22000, ISO 9001, ISO 45001, ISO 50001, ISO 14001, GMP, CODEX HACCP, HALAL- MUI, IFANCA, HALAL INDIA, KOSHER, FAMI-QS, RSPO, SEDEX, ORGANIC, NABL.



#### MANE KANCOR INGREDIENTS PRIVATE LIMITED

P: +91 484 6730 300 | E: enquirykancor@mane.com | W: www.manekancor.com