

# ESSENTIAL OIL MARKET OVERVIEW

JANUARY 2021

A monthly summary of the crop conditions and precipitation during the growing seasons of all the spices we offer from different parts of the world where they are at its best.



#### **NUTMEG OIL**

| JAN | FEB | MAR | APR | MAY | JUN | JUL | AUG | SEP | OCT | NOV | DEC |
|-----|-----|-----|-----|-----|-----|-----|-----|-----|-----|-----|-----|

<sup>\*-</sup> fruits are seen throughout the year, the peak season of harvest is from June to August

| Price Trend   | Price Outlook |
|---|---------------|
| Price trend is stable and seems to hit a support level     Expecting consistent to slightly bullish trend in the coming months  | <u>↑</u>      |
| Market/Supply Dynamics  | Crop Arrivals |
| The market has been stable in terms of both demand and supply to make the outlook firm and bullish in short term  New season for the crop is expected to start in April '21 as expected | 1             |



Source: Spices Board of India Monthly price report (Prices till Oct indicated)

#### CARDAMOM OIL


the coming months

#### Main Sourcing country: India Crop Season in Main Sourcing Country\*:

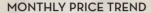
| JAN | FEB | MAR | APR | MAY | JUN | JUL | AUG | SEP | OCT | NOV | DEC |
|-----|-----|-----|-----|-----|-----|-----|-----|-----|-----|-----|-----|

\*- fruits are seen August to March, the peak season of harvest is from October to November

#### Price Trend Price Outlook Price is seeing a recovery from the past dip Trend estimates a bullish trend for short term. Market/Supply Dynamics Crop Arrivals Market has been recovering at a higher pace than expected Indian market prices were bullish in short term as a result of influence from the international cardamom market Strong upcountry buying trend has also bolstered the bullish price trend in the market · Consumption pattern were also on the brighter side in recent weeks amid mutant COVID crisis



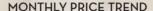
· This shows a strong and steady market in both domestic and international market for





## CYPRIOL OIL

|                |                       |         |          |                         |                            |     |            |            |     | T       |          |
|----------------|-----------------------|---------|----------|-------------------------|----------------------------|-----|------------|------------|-----|---------|----------|
| JAN            | FEB                   | MAR     | APR      | MAY                     | JUN                        | JUL | AUG        | SEP        | OCT | NOV     | DEC      |
|                |                       |         |          |                         |                            |     |            |            |     |         |          |
| Price T        | rend                  |         |          |                         |                            |     |            |            |     | Price C | Dutlook  |
|                |                       |         |          |                         | o be at a r<br>ation in sh |     | for comin  | g months   |     |         | <u>→</u> |
| Market         | t/Supply              | / Dynam | ics      |                         |                            |     |            |            |     | Crop A  | Arrivals |
| Subdi     More | ued dema<br>over, mar |         | major fa | ctor for a<br>s Cypriol | bullish de                 |     | Vetiver ha | as further |     | 1       |          |





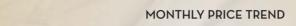
#### DAVANA OIL

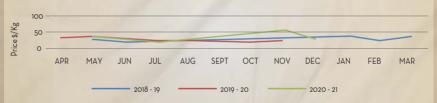
| JAN                                  | FEB      | MAR    | APR | MAY | JUN | JUL | AUG | SEP      | OCT | NOV     | DEC      |
|--------------------------------------|----------|--------|-----|-----|-----|-----|-----|----------|-----|---------|----------|
|                                      | 11/1     |        |     |     |     |     |     |          |     |         |          |
| Price                                | rend     |        |     |     |     |     |     |          |     | Price C | Dutlook  |
|                                      | seems to |        |     | ,   |     |     |     | g months |     | <u></u> | <u>→</u> |
| Marke                                | t/Supply | Dynami | ics |     |     |     |     |          |     | Crop A  | Arrivals |
| Adver     This v     marke     Harve | 1        |        |     |     |     |     |     |          |     |         |          |



## TURMERIC OIL

| JAN     | FEB                                    | MAR                                   | APR                | MAY       | JUN       | JUL                                       | AUG        | SEP      | ОСТ | NOV     | DEC      |
|---------|--|---------------------------------------|--------------------|-----------|-----------|---|------------|----------|-----|---------|----------|
|         | 18/11                                  |                                       |                    |           |           |   |            |          |     |         |          |
| Price 7 | rend                                   |                                       |                    |           |           |   |            |          |     | Price C | Dutlook  |
|         |  | s seen a d<br>lightly be              |                    |           |           | nort term                                 | for comin  | g months |     |         | 3        |
| Marke   | t/Supply                               | Dynam                                 | ics                |           |           |   |            |          |     | Crop A  | Arrivals |
| • Stand | y in the lo<br>ing crop i<br>t week of | w-lying fions<br>s in grow<br>January | elds<br>th phase a | as expect | ed and ha | avy rain ad<br>arvest sea<br>thtly bullis | son is exp |          |     | 1       |          |





#### LEMON GRASS OIL

Main Sourcing country: India
Crop Season in Main Sourcing Country: Perennial crop

| JAN     | FEB        | MAR         | APR      | MAY      | JUN       | JUL         | AUG                      | SEP         | ОСТ | NOV     | DEC        |
|---------|------------|-------------|----------|----------|-----------|-------------|--------------------------|-------------|-----|---------|------------|
| A.C.    | 34         |             |          |          |           |             |                          |             |     |         |            |
| Price 7 | rend       |             |          |          |           |             |                          |             |     | Price C | Dutlook    |
| Previo  |            | lightly bul |          |          |           | r dip in th | e future p               | orices in t | he  |         | <b>√</b> 7 |
| Marke   | t/Supply   | Dynami      | ics      |          |           |             |                          |             |     | Crop A  | Arrivals   |
| Next    | harvest is |             | to begin | by mid-v | veek of J | ,           | ter Pongal<br>current sc |             |     | 1       |            |




#### PALMAROSA OIL

Main Sourcing country: India
Crop Season in Main Sourcing Country: Perennial crop

| JAN FEB   | MAR        | APR      | MAY        | JUN        | JUL        | AUG | SEP | ОСТ | NOV     | DEC        |
|---|------------|----------|------------|------------|------------|-----|-----|-----|---------|------------|
|   |            |          |            |            |            |     |     |     |         |            |
| Price Trend   |            |          |            |            |            |     |     |     | Price C | Dutlook    |
| <ul><li>Slight recovery</li><li>Can expect a be</li></ul> |            |          | ,          | in the tre | nd         |     |     |     |         | <b>√</b> 7 |
| Market/Supply   | Dynami     | cs       |            |            |            |     |     |     | Crop A  | Arrivals   |
| Lower demand     Unexpected de     Oil Market outl        | emand in r | market m | ay raise t | he price f | or the cro | ор  | 4   |     | 1       |            |

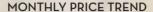
#### MONTHLY PRICE TREND



#### CITRONELLA OIL

Main Sourcing country: India
Crop Season in Main Sourcing Country: Perennial crop

| JAN     | FEB      | MAR                                 | APR       | MAY      | JUN        | JUL       | AUG       | SEP | ОСТ | NOV     | DEC        |
|---------|----------|-------------------------------------|-----------|----------|------------|-----------|-----------|-----|-----|---------|------------|
|         |          |                                     |           |          |            |           |           |     |     |         |            |
| Price 7 | rend     |                                     |           |          |            |           |           |     |     | Price C | Dutlook    |
|         |          | t a new le<br>xpected t             |           |          | level in t | he coming | g months  |     |     |         | <b>√</b> 7 |
| Marke   | t/Supply | / Dynam                             | ics       |          |            |           |           |     |     | Crop A  | Arrivals   |
| • Due t | o demano | been sto<br>d prices a<br>cted to b | re showin | g an upw | ard trend  |           | ture mont | hs  |     | 1       |            |





#### **GINGER GRASS OIL**

Main Sourcing country: India
Crop Season in Main Sourcing Country: Perennial crop

| JAN     | FEB      | MAR                     | APR | MAY | JUN        | JUL      | AUG                  | SEP      | ОСТ     | NOV     | DEC      |
|---------|----------|-------------------------|-----|-----|------------|----------|----------------------|----------|---------|---------|----------|
|         |          |                         |     |     |            |          |                      |          |         |         |          |
| Price 7 | rend     |                         |     |     |            |          |                      |          |         | Price C | Dutlook  |
|         |          | ems to hit<br>pected to |     |     | level in c | oming mo | onths                |          |         | <u></u> | →<br>100 |
| Marke   | t/Supply | y Dynam                 | ics |     |            |          |                      |          |         | Crop A  | Arrivals |
|         |          | trend was<br>look is ex |     |     |            |          | nand<br>shtly bullis | h demano | d trend | _       |          |



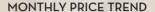
#### HOLY BASIL OIL

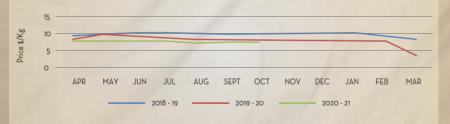
| JAN           | FEB                      | MAR                      | APR        | MAY        | JUN        | JUL       | AUG       | SEP        | ОСТ  | NOV     | DEC        |
|---------------|--------------------------|--------------------------|------------|------------|------------|-----------|-----------|------------|------|---------|------------|
| and the same  |                          |                          |            |            |            |           |           |            |      |         |            |
| Price T       | rend                     |                          |            |            |            |           |           |            |      | Price C | Dutlook    |
|               |                          | clearly vis<br>oproach a |            |            |            | nonths as | season is | approach   | ning |         | <b>√</b> 7 |
| Market        | :/Supply                 | / Dynam                  | ics        |            |            |           |           |            |      | Crop A  | Arrivals   |
| Market favora | et expect<br>able for th | ation is hi<br>ne crop   | gh in tern | ns of crop | arrival as |           | ate condi | tions were |      | 1       |            |



## **CLOVE BUD OIL**

| JAN          | FEB   | MAR         | APR            | MAY         | JUN          | JUL             | AUG       | SEP      | ОСТ | NOV    | DEC      |  |  |  |  |
|--------------|---|-------------|----------------|-------------|--------------|-----------------|-----------|----------|-----|--------|----------|--|--|--|--|
| *- Flowering | season is Sep   | tember to O | ctober in plai | ns and Dece | mber to Janu | ary at high alt | titudes   |          |     |        |          |  |  |  |  |
| Price T      | Price Trend  Price seems to be stable in the market and is expected to be consistent in the   |             |                |             |              |                 |           |          |     |        |          |  |  |  |  |
|              | seems to<br>g months  |             | in the ma      | arket and   | is expect    | ted to be       | consisten | t in the |     | 1      | <u>→</u> |  |  |  |  |
| Market       | t/Supply  | Dynam       | ics            |             |              |                 |           |          |     | Crop A | Arrivals |  |  |  |  |
| levels       | Market/Supply Dynamics  There is good availability of Raw Materials this season consequently keeping the price levels low  Market is expected to be stable and expecting consistent demand in future months |             |                |             |              |                 |           |          |     |        |          |  |  |  |  |





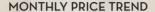
## **GINGER OIL**

| JAN           | FEB                    | MAR | APR | MAY | JUN | JUL | AUG | SEP | ОСТ | NOV | DEC |  |
|---------------|------------------------|-----|-----|-----|-----|-----|-----|-----|-----|-----|-----|--|
|               | 18/10                  |     |     |     |     |     |     |     |     |     |     |  |
| Price         | Price Outlook          |     |     |     |     |     |     |     |     |     |     |  |
| • Slight      | 733                    |     |     |     |     |     |     |     |     |     |     |  |
| Marke         | Market/Supply Dynamics |     |     |     |     |     |     |     |     |     |     |  |
| As the bearis |                        |     |     |     |     |     |     |     |     |     |     |  |



## **VETIVER OIL**

| JAN      | FEB  | MAR | APR | MAY | JUN | JUL | AUG | SEP | ОСТ | NOV | DEC |  |  |
|----------|--|-----|-----|-----|-----|-----|-----|-----|-----|-----|-----|--|--|
|          | 11/2   |     |     |     |     |     |     |     |     |     |     |  |  |
| Price 7  | Price Outlook  |     |     |     |     |     |     |     |     |     |     |  |  |
| • Slight |  |     |     |     |     |     |     |     |     |     |     |  |  |
| Marke    | Market/Supply Dynamics   |     |     |     |     |     |     |     |     |     |     |  |  |
|          | Harvesting phase of the crop is delayed due to heavy rain in major growing belts     Oil Market is expecting a firm and consistent demand in the coming months |     |     |     |     |     |     |     |     |     |     |  |  |

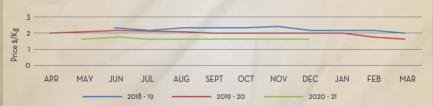




#### **CUMIN SEED OIL**

| JAN     | FEB  | MAR | APR | MAY | JUN | JUL | AUG | SEP | OCT | NOV | DEC |  |
|---------|--|-----|-----|-----|-----|-----|-----|-----|-----|-----|-----|--|
|         |  |     |     |     |     |     |     |     |     |     |     |  |
| Price T | Price Outlook  |     |     |     |     |     |     |     |     |     |     |  |
| • Price |  |     |     |     |     |     |     |     |     |     |     |  |
| Market  | Market/Supply Dynamics   |     |     |     |     |     |     |     |     |     |     |  |
| • Crop  | Market/Supply Dynamics     Strong crop arrivals expected to come by 2nd to 3rd week of February     Crop sowing rate on increase as the areas received adequate rainfall     Oil Market is expecting a firm and consistent demand in the coming months |     |     |     |     |     |     |     |     |     |     |  |

#### MONTHLY PRICE TREND



#### AJOWAN OIL

| JAN               | FEB   | MAR | APR | MAY | JUN | JUL | AUG | SEP | ОСТ | NOV | DEC |  |  |
|-------------------|---|-----|-----|-----|-----|-----|-----|-----|-----|-----|-----|--|--|
|                   | Pr  |     |     |     |     |     |     |     |     |     |     |  |  |
| Price T           | Price Outlook   |     |     |     |     |     |     |     |     |     |     |  |  |
| Prices     Stable |   |     |     |     |     |     |     |     |     |     |     |  |  |
| Market            | Market/Supply Dynamics  |     |     |     |     |     |     |     |     |     |     |  |  |
| Stable            | New harvest season has begun as expected     Stable raw material arrivals resulted in consistent price levels in the market     Low level of volatility in market levels given the current scenario |     |     |     |     |     |     |     |     |     |     |  |  |



#### FENNEL SEED OIL

| JAN              | FEB  | MAR | APR | MAY | JUN | JUL | AUG | SEP | ОСТ | NOV | DEC |  |
|------------------|--|-----|-----|-----|-----|-----|-----|-----|-----|-----|-----|--|
|                  | 1800   |     |     |     |     |     |     |     |     |     |     |  |
| Price            | Price Outlook  |     |     |     |     |     |     |     |     |     |     |  |
| • Price • Slight |  |     |     |     |     |     |     |     |     |     |     |  |
| Marke            | Market/Supply Dynamics   |     |     |     |     |     |     |     |     |     |     |  |
| Stron     dema   | New crops are expected to hit the market by last week of January Strong crop arrivals will result in bearish price trend in short term given the current demand situation Oil Market demand is on the lower side as there is enough supply |     |     |     |     |     |     |     |     |     |     |  |



## DILL SEED OIL

Season in Main Sourcing Country:

| JAN     | FEB                    | MAR      | APR | MAY | JUN | JUL | AUG  | SEP | ОСТ | NOV | DEC |  |  |
|---------|------------------------|----------|-----|-----|-----|-----|------|-----|-----|-----|-----|--|--|
|         |                        |          |     |     |     |     |      |     |     |     |     |  |  |
| Price   | Price Outlook          |          |     |     |     |     |      |     |     |     |     |  |  |
| • Price |                        | <u>→</u> |     |     |     |     |      |     |     |     |     |  |  |
| Marke   | Market/Supply Dynamics |          |     |     |     |     |      |     |     |     |     |  |  |
|         | supply se<br>et demand |          |     |     |     |     | ji i | 6   |     | -   | _   |  |  |



Disclaimer: Please note some of the information and images used have been taken from other sources.

Kancor Ingredients Limited is a pioneer in the field of Global Spice Extraction, whose roots in the spice trade can be traced back to 1857, at the spice capital of the world; Cochin.

Now a part of the Mane Group, France - one of the largest Flavour and Fragrance companies in the world; Kancor specialises in complete food ingredient solutions, from sourcing of raw materials, extraction, research and formulation, to testing and final delivery.

The year 2019 marked the 50<sup>th</sup> anniversary of the company.

FSSC 22000, ISO 9001, ISO 45001, ISO 50001, ISO 14001, GMP, CODEX HACCP, HALAL- MUI, IFANCA, HALAL INDIA, KOSHER- OU, FAMI-QS, RSPO, SEDEX, ORGANIC.



#### Kancor Ingredients Limited

P: +91 484 6730 300 | E: enquirykancor@mane.com | W: www.kancor.com